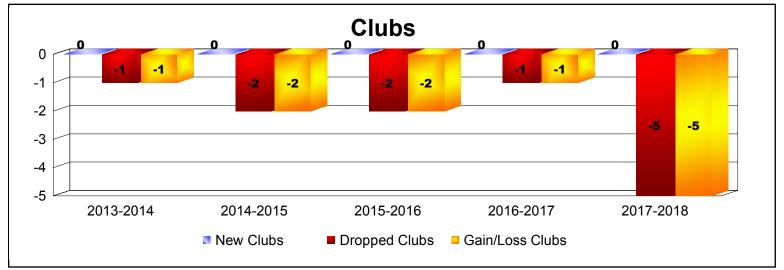
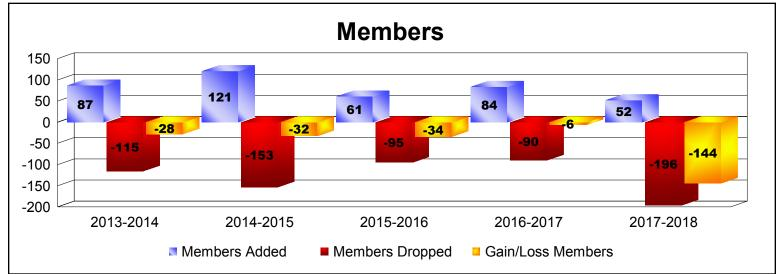
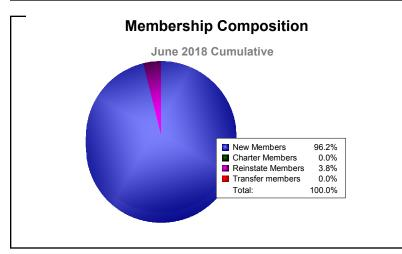
District 8 O

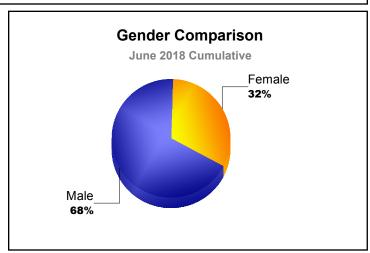
As of June 2018 Cumulative

Year	New Clubs	Dropped Clubs	Gain/ Loss Clubs	New Members	Charter Members	Reinstate Members	Transfer Members	Total Member Added	Total Members Dropped	Gain/ Loss Members
2013-2014	0	-1	-1	80	3	2	2	87	-115	-28
2014-2015	0	-2	-2	99	5	14	3	121	-153	-32
2015-2016	0	-2	-2	53	0	8	0	61	-95	-34
2016-2017	0	-1	-1	76	0	7	1	84	-90	-6
2017-2018	0	-5	-5	50	0	2	0	52	-196	-144
Average	0	-2	-2	72	2	7	1	81	-130	-49









MBR0065 Page 1 of 1 8/27/2018 9:26:55AM